


The RDM-2DC Dual DC Module (FG606-61) is a 1920 W module used for the dimming of fluorescent ballast loads. It uses a 0 to 10 VDC current sinking for use with four-wire ballasts. It is designed for use with the RDA series of enclosures, in an AMX Lighting™ modular digital dimming system. The module's 120 and 277 VAC ratings are CE, UL, and C-UL approved.



#### FIG. 1 RDM-2DC

# **RDM-2DC UL and C-UL Ratings**

- 120 VAC, 50/60 Hz, 1920 W
- 277 VAC, 50/60 Hz, 1920 W
- Control Out: 50 mA, 12 VDC sinking

### Suggested Dimmed Loads

Four-wire dimmable ballasts, like Advance Transformer Mark VII™ or the Energy Savings SuperDim<sup>™</sup> series

### **Specifications**

- Dimensions (HW): 10" x 2.75" (25.4 cm x 6.99 cm)
- Non-phase dependant
- Use wires rated at 75°C (167°F)
- Torque terminals to 20 in-lbs. (2.3 N/M)
- Max. wire size: 10 AWG (4 mm<sup>2</sup>)
- Wire stripping length: 0.28" (7 mm)
- Weight: 2.6 lbs. (1.180 kg)
- BTU/hr: 150
- Control current: 125 mA @ 12 VDC per control port

### **Caution: Pre-Installation Notes**

- All Class 1 wiring must be connected to proper terminals.
- All control wiring must be connected to proper terminals.
- Disconnect power while installing or connecting the unit.
- Keep top and bottom air vents clear at all times.
- Use low-voltage wires with a 300 volt rating or greater.
- Use field installed copper conductors.
- All electrical ratings are for continuous duty.
- For indoor use only.
- Test loads for shorts before connecting.
- This module may require extra power from the AXlink connection or an external power supply connected to the control card.

## Connecting the RDM-2DC to the AMX Lighting Master




FIG. 2 Connecting the RDM-2DC and AMX Lighting Master

### **Lighting Application Drawings**

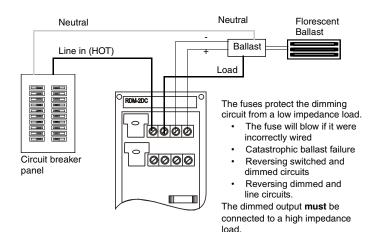


FIG. 3 RDM-2DC application wiring

Warning: Failure to ground the ballast may cause ballast failure



